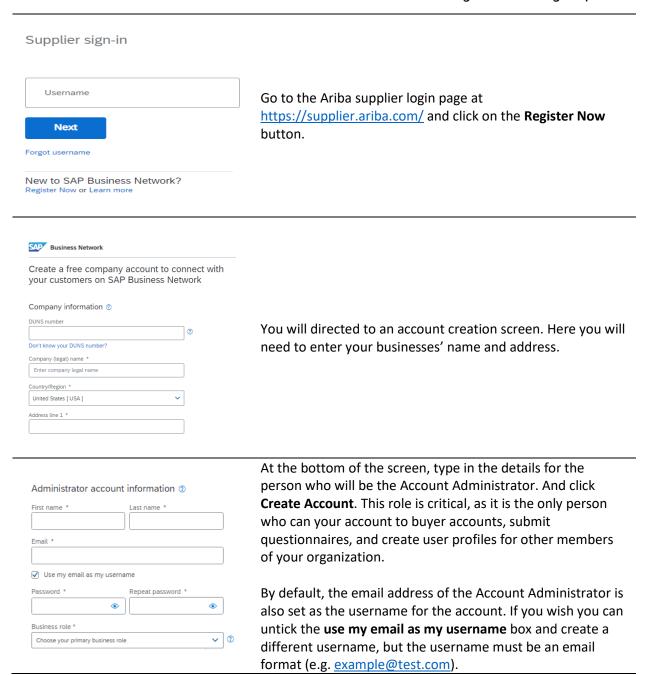
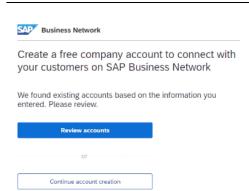


Creating a New Ariba Account

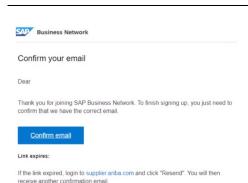
In order to transact with MSD over Ariba, an Ariba account is necessary. By default, the account creation process creates a **Standard Account** which does not require any subscription fees. After the account creation, suppliers have the option to choose an **Enterprise Account**, which does carry subscription fees. An Enterprise Account is <u>not mandatory</u> in order to transact with MSD over Ariba. An Ariba Account can be created using the following steps:







Based on the details you entered, Ariba may locate accounts already existing for your organization. You may click **Review accounts** to look at the details of those accounts, or, if you still wish to create a new account, click **Continue account creation**.



You will receive an email confirmation request to the email address you entered. Click the **Confirm email** button to continue

Almost done! We just need a little bit more information.

Please provide the information below and you will be discovered by more customers looking for companies like yours.

Product and Service Categories

Enter Product and Service Categories

Add

Ship-to or Service Locations

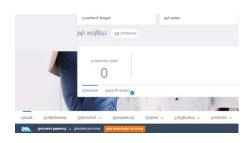
Enter Ship-to or Service Location

Add

Submit Remind me later Don't show this to me again

Please choose your organizations' **Product and Service Categories** and **Ship-to or Service Locations** and click the **Add**button. Please note that Ariba has a predefined list if product and service categories. If you do not find one that matches your organization completely, you may choose the definition that most accurately describes your organization.

You can also choose to click **Remind me later** to skip this step for now.



Your account is now created. Your will be taken to your home screen, with default seatings for your Workbench and Widgets, which can be customized to fir your needs.